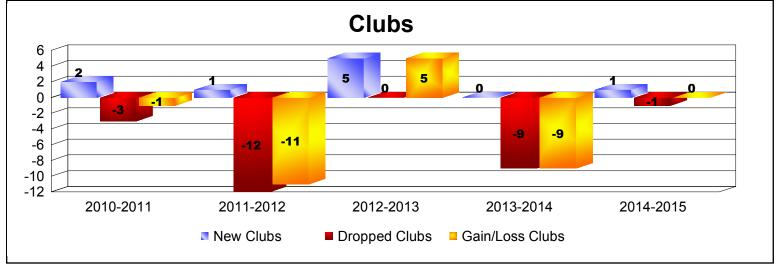
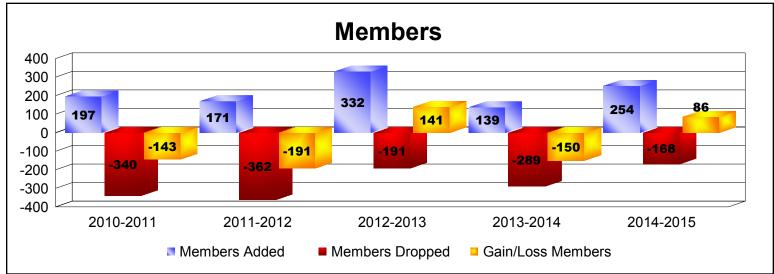
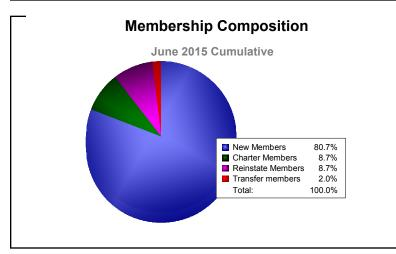
District LA 6

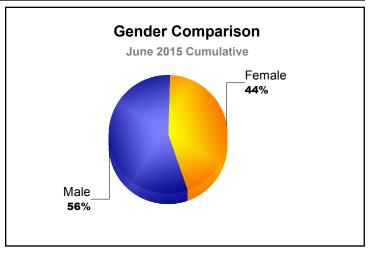
As of June 2015 Cumulative

Year	New Clubs	Dropped Clubs	Gain/ Loss Clubs	New Members	Charter Members	Reinstate Members	Transfer Members	Total Member Added	Total Members Dropped	Gain/ Loss Members
2010-2011	2	-3	-1	131	48	17	1	197	-340	-143
2011-2012	1	-12	-11	106	37	27	1	171	-362	-191
2012-2013	5	0	5	174	114	41	3	332	-191	141
2013-2014	0	-9	-9	133	0	3	3	139	-289	-150
2014-2015	1	-1	0	205	22	22	5	254	-168	86
Average	2	-5	-3	150	44	22	3	219	-270	-51









MBR0065 Page 1 of 1 7/23/2015 9:08:17AM